







TOYOTA YARIS NAMED CAR OF THE YEAR 2021

Judged by a panel of senior motoring journalists, the Yaris has been acclaimed the most outstanding new car to go on sale in 2020.


CONTENTS

- 4-5 Design
- 6-7 Hybrid
- 8-11 Interior
- 12-13 Engines
- 14-15 Safety
- 16-17 Choices
- 18-27 Grades
- 28-31 Accessories
- 32-35 Colours
- 36-37 Wheels
- 38-39 Trims
- 40-43 Specifications
- 44-53 Equipment
- 54-55 Environment & Peace of Mind

DESIGN THAT

DRIVES YOU

Designed with passion, driven by obsession. The Yaris seizes the moment through expressive design that conveys its passion for life and love of movement. Bold and distinctive, its wide and compact stance hugs the road with a reassuring strength that belies its agile, dynamic nature.



BLACK BEAN – KUROMAME The rounded curves and

glossy skin of the Japanese kuromame bean are re-invented throughout the design of Yaris.



DYNAMIC BULL SHAPE AND STANCE

Inspired by the Mighty Bull, Yaris possesses a powerful kinetic energy that is always ready to go.



'PEAK' ROOF LINE

The unbroken line running from the bonnet and extending to the roof creates a natural peak towards the rear of the roof, giving Yaris the stance of a sprinter, poised and ready to take off




BOOMERANG REAR BUMPER

The boomerang design rear bumper pushes the rear wheels outward for a powerful, planted stance.





Every millimetre is considered: short overhangs and generous wheelbase put the space where it counts, on the inside.



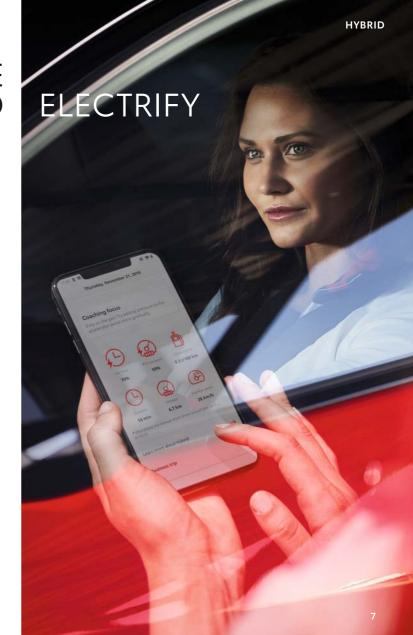




HYBRID, THE POWER TO

Yaris features a new 1.5 litre petrol engine and enhanced 4th generation hybrid system for an unrivalled combination of engaging performance and outstanding economy.

Built on more than 20 years of experience the lightweight lithium ion battery can store more power, whilst the self-charging hybrid system can recover more energy.








FOCUSED ON

From the soft-touch dashboard to the stunning binocular design dials*, every detail of Yaris is created around you, ensuring ease of use and reduced eye movement. The clean, minimalist design keeps your hands on the wheel and your eyes on the road whilst the low dashboard, compact steering wheel and deep front screen combine to deliver the confidence that only a perfect driving position can give.



^{*} Standard from Luna Sport.



ELEGANCE

With a modern, inviting and stylish interior, Yaris combines quality finishes and ambient lighting* to create a rich sensory environment that never loses its sense of fun. With the convenience of a front armrest with storage[§], with Yaris you can have it all.

^{*} Standard on Luna Sport & Premier.

[§] Standard on Hybrid grades.





POWER YOUR

Yaris offers a choice of three powertrains: a 1.0 litre 3-cylinder petrol, a 1.5 litre 3-cylinder petrol and a 1.5 litre Hybrid. With high levels of torque, the 1.5 litre engine seamlessly delivers smooth, linear acceleration. Responsive and nimble in town it's also perfect on the motorway.

1.0 PETROL (72 HP) 5 SPEED MANUAL

Power **72 bhp**Fuel consumption* **5.6–5.7 l/100 km**

Fuel consumption (mpg)*

50.4–49.6 mpg CO₂ emissions* 127–130 g/km Acceleration

0-100 km/h 14.6 seconds

1.5 PETROL (125 HP) 6 SPEED MANUAL

Power 125 bhp Fuel consumption* 5.0-5.2 l/100 km

Fuel consumption (mpg)* **56.5–54.3 mpg** CO₂ emissions*

118–121 g/km Acceleration

0-100 km/h 9.0 seconds

1.5 PETROL (125 HP) MULTIDRIVE

Power **125 bhp**Fuel consumption*

5.2 l/100 km

Fuel consumption (mpg)*

54.3 mpg CO₂ emissions* **121 g/km** Acceleration

0-100 km/h 10.2 seconds

HYBRID (116 HP)

e-CVT

Power 116 bhp Fuel consumption* 3.9 - 4.3 l/100 km

Fuel consumption (mpg)*

72.4–65.7 mpg CO₂ emissions* **88–98 g/km** Acceleration

0-100 km/h 9.7 seconds

 $\label{eq:continuously Variable Transmission} e-CVT = electronically controlled Continuously Variable Transmission *WLTP Combined cycle.$





FORWARD

Toyota believes that safety is a right, which is why Yaris is the safest Yaris ever. Packed full of technology, standard equipment includes Toyota Safety Sense with an advanced Pre-Collision System with Emergency Steering Assist and night-time pedestrian detection.

In addition, Intelligent Cruise Control, which includes Adaptive Cruise Control combined with Road Sign Assist, automatically keeps the car at a pre-selected speed and warns the driver if the speed limit changes. So even if you aren't thinking about safety you can be sure that Yaris is.





SELECT YOUR GRADE

18-19 Aura grade

20-21 Luna grade

22-23 Luna Sport grade

24-25 Platinum grade

26-27 Premier grade

ADD YOUR PERSONALITY

28-31 Accessories

32-33 Colours

34-35 Bi-tone colours

36-37 Wheels

38-39 Trims







PURE DESIGN THAT DELIVERS PURE DRIVING PLEASURE.

MAIN FEATURES

- Toyota Safety Sense 2
 - Pre-Collision System (PCS) with Emergency Steering Assist
 - PCS with Pedestrian Detection (day & night) & Cyclist Detection (day)
 - Lane Trace Assist (LTA) with vibrate
 - Road Sign Assist (RSA)
 - Automatic High Beam (AHB)
 - High Range Adaptive Cruise Control (ACC)
 - Intersection Collision Mitigation
- Black fabric
- 7" Touch multimedia display
- Smartphone Integration including Apple CarPlay™/Android Auto™
- 15" steel wheels with wheel caps (8-spoke)
- Manual air-conditioning
- Projector halogen headlamps
- Daytime Running Lights (DRL)
- Power, heated, coloured door mirrors
- Centre airbag
- Dusk sensor
- Front power windows
- Shark-fin antenna
- eCall Emergency call system





SUPERB COMFORT AND THE ESSENTIALS OF LIFE COMBINE TO DELIVER THE PERFECT PACKAGE.

MAIN FEATURES (ADDITIONAL TO AURA)

- 15" Alloy wheels (5-double-spoke)
- Rear-view camera
- Front fog lamps (halogen)
- Rain sensor
- 3-Spoke leather steering wheel & leather gear-shift knob
- 4 Speakers
- Rear spoiler (not available on 1.0 litre petrol)

HYBRID (ADDITIONAL TO LUNA PETROL)

- Full Range Adaptive Cruise Control
- Smart entry & start system
- Climate control
- Electronic park brake





SUPERB COMFORT COMBINED WITH INTUITIVE TECHNOLOGY AND BREATHLESS GOOD LOOKS.

MAIN FEATURES (ADDITIONAL TO LUNA)

- 16" Black machined-face alloy wheels (5-double-spoke)
- 8" Touch multimedia display
- 6 Speakers
- Privacy glass
- Smart entry & start system*
- Binocular TFT
- Digital speedometer
- Illuminated entry (LED)
- Rear power windows

AVAILABLE IN BI-TONE BODY COLOURS WITH POLAR WHITE ROOF (HYBRID ONLY)

- Night Sky Black (2ND)
- Cobalt Blue (2ST)
- Oxide Bronze (2SU)
- Ash Grey (2SV)



^{*} Petrol only, standard on Hybrid Luna.

PLATINUM GRADE



CHOOSE YOUR OWN STYLE, BECAUSE ORDINARY WAS NEVER YOUR OPTION.

MAIN FEATURES (ADDITIONAL TO LUNA SPORT)

- 17" Black machined-face alloy wheels (10-double-spoke)
- Light grey leather seats
- Sports front seats
- LED Headlamps
- LED Front fog lights
- Dual-zone climate control
- Electrochromatic interior mirror (auto dimming)
- Painted lower radiator grille
- Driver & passenger seat height adjustment





BE LOUD, BE PROUD, BE YARIS.

MAIN FEATURES (ADDITIONAL TO PLATINUM)

- Available in three Bi-tone colours with black roof: Pearl Red (2SZ),
 Pearl Ice White (2PU) and Tokyo
 Fusion (2SW)
- 17" Machined-face alloy wheels (5-double-spoke)
- Dark-chrome lower radiator grille
- Black partial leather (synthetic) with grey stitching
- 10" coloured Head Up Display
- Illuminated entry
- Light-blue ambient lighting
 - Black roof-lining



HYBRID STYLING

Make an impression with Toyota's Hybrid protection accessories. From scuff plates to protect your paintwork, to non-slip textile mats with elegant silver detailing. Complement Hybrid styling with your Hybrid Smart Entry key cover.



Key cover



Scuff plates & textile floor mats

TRANSPORT TO THE MAX

The aerodynamic design of the lockable roof rack makes the perfect foundation for a wide range of attachments, from luggage boxes and ski racks to bicycle carriers. The ski & snowboard holder is designed to carry up to 4 pairs of skis or 2 snowboards. Its secure fastenings use rubber profiles that are kind to your equipment.



DETACHABLE TOWING HITCH

Easy to fit, lockable and with an anti-corrosion surface, this detachable towing hitch can be stored when not in use.



CHROME YOUR STYLE

Eye-catching chrome detailing added to your front bumper and grill. Contoured chrome side sills that integrate smoothly with the side of your car, creating a powerful aerodynamic. The rear chrome garnish adds a subtle touch of pure quality.



ACCESSORIES

- Front and rear garnish
- Chrome side sills
- 17" alloy wheels anthracite machined

Available as accessories. Please contact your local dealer for more information.

DEFINE YOUR STYLE

HIGHLIGHT THE BASE – TOKYO FUSION

YARIS HYBRID

Coloured and contoured to integrate smoothly with your new Yaris. This set-up gives your Yaris a look you can't ignore. Get a powerful low profile appearance in an easy and accessible way. Make a first impression that sticks.



ACCESSORIES

- Front, side and rear sticker pack
- Mirror cover
- $-- \, \mathsf{Centre} \, \mathsf{cap}$
- 17" alloy wheels



ACCENTUATE YOUR STYLE – TOKYO FUSION

Eye-catching yet complementary to your new Yaris' style, these innovative finishing touches combine seamlessly to create a fresh and unique feel. Be different and stand out.


ACCESSORIES

- Front and rear garnish
- Side sills
- $-\operatorname{Mirror}\operatorname{cover}$
- $-\operatorname{Centre\,cap}$
- 17" alloy wheels glossy black

Available as accessories. Please contact your local dealer for more information.







BI-TONE COLOUR CHOICES



^{*} Metallic paint.

[§] Pearlescent paint.

⁰ Available on Premier.

^{**} Not available until August 2021 Production.

^{§§} Available on Luna Sport Bi-tone.



WHEEL CHOICES



15" steel wheels with wheel caps (8-spoke)
Standard on Aura


15" silver alloy wheels (5-double-spoke) Standard on Luna 16" black machined-face alloy wheels (5-double-spoke) Standard on Luna Sport



17" black machined-face alloy wheels (10-double-spoke)
Standard on Platinum

17" black machined-face alloy wheels (5-double-spoke)
Standard on Premier







Black fabric (FA20) Standard on Aura



Black quilted fabric, grey stitching (FB20) Standard on Luna, Luna Sport



Light grey leather with black bolsters (EA10)Standard on Platinum



Black partial leather (synthetic) with grey stitching (EB20) Standard on Premier

SPECIFICATIONS

	Petrol	Petrol	Petrol	Hybrid
ENVIRONMENTAL PERFORMANCE	1.0 Petrol (72 hp) 5 Speed Manual	1.5 Petrol (125 hp) 6 Speed Manual	1.5 Petrol (125 hp) MultiDrive	Hybrid (116 hp) e-CVT
Fuel Combined WLTP (l/100 km)	5.6-5.7	5.0-5.2	5.2	3.9-4.3
Fuel Low (l/100 km)	6.3-6.4	6.5-6.6	6.2	3.0-3.5
Fuel Medium (l/100 km)	5.0-5.1	4.8-5.0	4.7	3.0-3.5
Fuel High (l/100 km)	4.8-4.9	4.4-4.5	4.4	3.5-3.9
Fuel Extra High (l/100 km)	6.4-6.5	5.2-5.4	5.7	5.0-5.5
CO ₂ Combined WLTP (g/km)	127-130	118-121	121	88-98
CO ₂ Low (g/km)	143-146	153-155	146	68-78
CO₂ Medium (g/km)	113-115	114-117	111	69-79
CO₂ High (g/km)	110-112	102-105	104	79-89
CO₂ Extra High (g/km)	145-148	122-126	133	114-125
Fuel tank capacity (litres)	42	42	42	36
Exhaust Emissions EC Regulations (Update)	2018/1832AP	2018/1832AP	2018/1832AP	2018/1832AP
Euro class	EURO 6 AP	EURO 6 AP	EURO 6 AP	EURO 6 AP
Carbon monoxide, CO (mg/km)	306	120.8	122.8	148.7
Hydrocarbons, THC (mg/km)	33.6	10.7	11.9	24.6
Nitrogen Oxides, NOx (mg/km)	25.1	8.9	7.6	9.5
Sound level drive by (dB(A))	70.0	72.0	70.0	70.0

The fuel consumption and CO_2 values are measured in a controlled environment on a representative production model, in accordance with the requirements of the new WLTP European Regulation EC 2017/1151 and its applicable amendments. For each individual vehicle configuration, the final fuel consumption and CO_2 values may be calculated based on the ordered optional equipment. The fuel consumption and CO_2 values of your vehicle may vary from those measured or calculated values, as driving behaviour as well as other factors (such as road conditions, traffic, vehicle condition, tyre pressure, load, number of passengers, etc.) have an influence on a car's fuel consumption and CO_2 emissions. For more information regarding the new WLTP test method, please visit: https://www.toyota-europe.com/world-of-toyota/feel/environment/worldwide-harmonized-light

ENGINE	Petrol 1.0 Petrol (72 hp) 5 Speed Manual	Petrol 1.5 Petrol (125 hp) 6 Speed Manual	Petrol 1.5 Petrol (125 hp) MultiDrive	Hybrid Hybrid (116 hp) e-CVT
Number of cylinders	3 CYLINDER, IN LINE	3 CYLINDER, IN LINE	3 CYLINDER, IN LINE	3 CYLINDER, IN LINE
Valve mechanism	DOHC 4-valve direct compression (with VVT)	DOHC 4-valve roller rocker (w/ VVT-iW and VVT-i)	DOHC 4-valve roller rocker (w/ VVT-iW and VVT-i)	DOHC 4-valve roller rocker (w/VVT-iE and VVT-i)
Fuel system	DIRECT MULTIPOINT INJECTION	DIRECT MULTIPOINT INJECTION	DIRECT MULTIPOINT INJECTION	DIRECT MULTIPOINT INJECTION
Displacement (cc)	998	1490	1490	1490
Bore x stroke (mm x mm)	71.0 x 84.0	80.5 x 97.6	80.5 x 97.6	80.5 x 97.6
Compression ratio	11.8:1	14.0:1	14.0:1	14.0:1
Maximum power output (kW/rpm)	53/6000	92/6600	92/6600	85
Maximum output (bhp)	72	125	125	116
Maximum torque (Nm/rpm)	93/4400	153/4800-5000	153/4800-5000	120/3600-4800

TRANSMISSION

Transmission type	Manual	Manual	M/D S	e-CVT
Number of speeds	5	6	-	-

ELECTRIC FRONT MOTOR

HYBRID VEHICLE BATTERY

Туре	Permanent magnet synchronous motor	Туре	Lithium-ion
Maximum output (kW)	59	Nominal voltage (V)	177.6
Maximum torque (Nm)	141	Battery capacity (3 hr) amp. hr.	4.3

PERFORMANCE	Petrol 1.0 Petrol (72 hp) 5 Speed Manual	Petrol 1.5 Petrol (125 hp) 6 Speed Manual	Petrol 1.5 Petrol (125 hp) MultiDrive	Hybrid Hybrid (116 hp) e-CVT
Maximum speed (km/h)	160	180	180	175
0-100 km/h (secs)	14.6	9.0	10.2	9.7
Drag coefficient	0.32	0.31	0.31	0.31 / 0.32*

^{*} Premier.

SPECIFICATIONS

	Petrol 1.0 Petrol (72 hp)	Petrol (125 hp)	Petrol (125 hp)	Hybrid Hybrid (116 hp)
SUSPENSION	5 Speed Manual	6 Speed Manual	MultiDrive	e-CVT
Front	MacPherson strut	MacPherson strut	MacPherson strut	MacPherson strut
Rear	Torsion beam	Torsion beam	Torsion beam	Torsion beam

BRAKES

Front	Ventilated disc 1-cylinder	Ventilated disc 1-cylinder	Ventilated disc 1-cylinder	Ventilated disc 1-cylinder
Rear	Drum	Drum	Drum	Solid disc 1-cylinder

WEIGHTS & TOWING CAPACITY

Kerb weight (kg)	960-1020 / 960-1035*	1040-1100	1065-1125	1085-1160 / 1090-1180 [§]
Gross vehicle weight (kg)	1470	1555	1555	1615
Towing capacity with brakes (kg)	0	850	850	450
Towing capacity without brakes (kg)	0	550	550	450

EXTERIOR DIMENSIONS

Exterior length (mm)	3940
Number of doors	4
Exterior height (mm)	1500
Exterior width (mm)	1745
Wheelbase (mm)	2560
Front tread (mm)	1518° / 1521** / 1531 ^{§§}
Rear tread (mm)	1514 [®] / 1524*** / 1528 ^{§§§}
Front overhang (mm)	800
Rear overhang (mm)	580

INTERIOR DIMENSIONS & LOAD VOLUME

Luggage capacity – up to belt line (litres)	286

STEERING Hatchback

Minimum Turning Radius - Tyre (m)	4.9 / 5.2****
Minimum Turning Radius - (m)	5.2 / 5.5****

			Luna Sport	Luna Sport		
WHEELS	Aura	Luna	Monotone	Bi-tone	Platinum	Premier
15" steel wheels with wheel caps (8-spoke)	•	_	_	_	_	_
15" silver alloy wheels (5-double-spoke)	-	•	_	_	_	_
16" black machined-face alloy wheels (5-double-spoke)	-	_	•	•	_	-
17" black machined-face alloy wheels (10-double-spoke)	_	_	_	_	•	_
17" black machined-face alloy wheels (5-double-spoke)	_	_	_	_	_	•
Temporary spare wheel	•	•	•	•	•	•

**** Luna Sport, Platinum & Premier.







EXTERIOR STYLING	Aura	Luna	Luna Sport Monotone	Luna Sport Bi-tone	Platinum	Premier
			1.0	J. 00.10		
Black upper front grille	•	•	-	-	-	-
Piano black upper front grille	_	_	•	•	•	•
Black lower front grille	•	•	•	•	_	_
Piano black lower front grille	_	_	_	_	•	•
Satin chrome surround on lower front grille	_	_	_	_	•	_
Dark chrome surround on lower front grille	_	_	_	_	-	•
Black door belt moulding	•	•	•	•	-	_
Satin chrome door belt moulding	_	_	_	_	•	_
Piano black door belt moulding	_	_	_	_	-	•
Body-coloured front bumper	•	•	•	•	•	•
Body-coloured door handles	•	•	•	•	•	•
LED front light guide	_	_	_	_	•	•
LED rear light guide	_	_	•	•	•	•
Privacy glass	_	_	•	•	•	•
Shark-fin antenna	•	•	•	•	•	•
Red insert on boot door	_	_	-	_	_	•

EXTERIOR COMFORT	Aura	Luna	Luna Sport Monotone	Luna Sport Bi- tone	Platinum	Premier
Smart Entry & Start System	_	•*	•	•	•	•
Follow-me-home headlights	•	•	•	•	•	•
Automatic headlight cut-off	•	•	•	•	•	•
Headlight cut-off reminder	•	•	•	•	•	•
Dusk sensor	•	•	•	•	•	•
Rain sensor	_	•	•	•	•	•
Power-adjustable door mirrors	•	•	•	•	•	•
Heated door mirrors	•	•	•	•	•	•
Remote door lock	•	•	•	•	•	•
Remote boot door release on key	•	•	•	•	•	•

ullet = Standard — = Not Available * Hybrid only.

INTERIOR STYLING	Aura	Luna	Luna Sport Monotone	Luna Sport Bi-tone	Platinum	Premier
3-spoke leather steering wheel	_	•	•	•	•	•
3-spoke urethane steering wheel	•	_	_	_	_	_
Piano black centre console	•	•	•	•	•	•
Chrome insert on side air vents	-	•	•	•	_	_
Satin chrome insert on side air vents	-	_	-	_	•	•
Leather gear shift knob	-	•	•	•	•	•
Urethane gear shift knob	•	_	-	_	_	_
Satin chrome insert on gear shift knob	-	•	•	•	•	•
Satin chrome gear shift knob surround	•	•*	•§	●§	_	_
Handbrake	•	•§	•§	•§	_	_
Electronic parking brake	_	••	•0	•0	•	•
Leather handbrake	•	•§	•§	•§	_	_
Light blue ambient lighting on front doors	_	_	•	•	_	•

INTERIOR STYLING	Aura	Luna	Luna Sport Monotone	Luna Sport Bi-tone	Platinum	Premier
Black roof lining	_	_	_	_	_	•
Grey roof lining	•	•	•	•	•	_
Chrome surround on air conditioning buttons	_	•	•	•	•	•
Piano black surround on digital speedometer	_	_	_	_	•	•
Piano black surround on tachometer	_	_	_	_	•	•
Black front door insert	•	•	•	•	•	•
Piano black side air vents	•	•	•	•	•	•
Light blue ambient lighting in centre console	_	_	•	•	_	•
Light grey stitching on floor mats	_	_	_	_	•	_
Felt rear door trim	_	_	•	•	•	•

^{• =} Standard

^{– =} Not Available

^{*} Manual only.

[§] Petrol only.

⁰ Hybrid only.

INTERIOR COMFORT	Aura	Luna	Luna Sport Monotone	Luna Sport Bi-tone	Platinum	Premier
Manual air conditioning	•	•*	•*	•*	_	_
Climate control	_	●§	•§	●§	_	-
Dual-zone climate control	_	_	-	_	•	•
Push-button start	_	●§	•	•	•	•
Manual tilt steering wheel	•	•	•	•	•	•
Manual telescopic steering wheel	•	•	•	•	•	•
Digital speedometer	_	_	•	•	•	•
Analogue tachometer	•	•	-	_	-	-
Digital tachometer	_	_	•	•	•	•
Electric Power Steering (EPS)	•	•	•	•	•	•
Paddle shifts	_	•**	_	_	_	_
Electrochromatic rear-view mirror	_	_	-	_	•	•
Manual day/night rear-view mirror	•	•	•	•	_	_
Rear-view camera display in audio screen	_	•	•	•	•	•
Static guide lines on rear-view camera display	_	•	•	•	•	•
Pollen air filter	•	•	•	•	•	•
Central armrest	_	●§	●§	●§	•	•
Front sports seats	_	_	_	_	•	•
Height-adjustable driver seat	•	•	•	•	•	•
Height-adjustable front passenger seat	_	_	_	_	•	•
60:40 split-folding 2nd row rear seats	•	•	•	•	•	•
Front power windows	•	•	•	•	•	•
Rear power windows	_	_	•	•	•	•
Auto up & down function on all power windows	•	•	•	•	•	•
Anti-jam protection on power windows	_	_	•	•	•	•
Power passenger window lock	•	•	•	•	•	•
Noise reduction layer on windshield	_	•	•	•	•	•

INTERIOR COMFORT	Aura	Luna	Luna Sport Monotone	Luna Sport Bi-tone	Platinum	Premier
Rear window defogger	•	•	•	•	•	•
Time adjustment on intermittent wiper	•	-	_	_	_	_
Driver & front passenger personal lamps (bulb type)	•	•	•	•	•	•
Boot lamp	•	•	•	•	•	•
Lamp on driver sun visor	_	_	_	_	•	•
Lamp on passenger sun visor	_	-	_	_	•	•
Mirror on driver sun visor	_	•	•	•	•	•
Mirror on passenger sun visor	•	•	•	•	•	•
Front 12V power outlet	•	•	•	•	•	•
Power door lock	•	•	•	•	•	•
Child safety door lock	•	•	•	•	•	•
Key reminder warning	•	•	•	•	•	•
Coloured TFT information displays	•	•	•	•	•	•
4.2" screen for information displays	•	•	•	•	•	•
ECO-driving Indicator	•	•	•	•	•	•
Hybrid System Indicator	_	•§	•§	•§	•	•
Gear Shift Indicator (GSI)	_	-	•§	●§	•	•
Audio switches on steering wheel	•	•	•	•	•	•
Information display switches on steering wheel	•	•	•	•	•	•
Voice recognition switch on steering wheel	•	•	•	•	•	•
Adaptive Cruise Control switch on steering wheel	•	•	•	•	•	•
Lane Departure Alert switch on steering wheel	•	•	•	•	•	•
Speed Limiter switch on steering wheel	•	•	•	•	•	•
Adjustable Speed Limiter (ASL) switch on steering wheel	•	•	•	•	•	•
Automatic High Beam on/off switch	•	•	•	•	•	•
Front overhead assist grips	•	•	•	•	•	•

^{● =} Standard — = N

^{– =} Not Available

^{*} Petrol only.

[§] Hybrid only.

^{**} MultiDrive only.

INTERIOR COMFORT	Aura	Luna	Luna Sport Monotone	Luna Sport Bi-tone	Platinum	Premier
Rear overhead assist grips	_	•	•	•	•	•
Speed Limiter Information	•	•	•	•	•	•
Anti-jam protection on front power windows	•	•	-	_	-	_
Intermittent rear wiper	•	•	•	•	•	•
Light blue ambient foot lamp	-	_	•	•	-	•
10" coloured Head Up Display	-	_	-	_	-	•
Key starting system	•	•*	_	_	-	_
Open ventilation system	•	•	•	•	•	•
Analogue speedometer	•	•	_	_	-	_
Digital speedometer	-	_	•	•	•	•
STORAGE	Aura	Luna	Luna Sport Monotone	Luna Sport Bi-tone	Platinum	Premier
Centre console box	_	•§	•§	•§	•	•
Single compartment glovebox	•	•	•	•	•	•
Slow-opening on glovebox	•	•	•	•	•	•
Front door pockets	•	•	•	•	•	•
Rear door pockets	•	•	•	•	•	•
Front cup holders	•	•	•	•	•	•
Rear passenger coat hooks (2)	•	•	•	•	•	•
Passenger-only seatback pocket	_	_	_	-	•	•
Hard tonneau cover	•	•	•	•	•	•
MULTIMEDIA	Aura	Luna	Luna Sport Monotone	Luna Sport Bi-tone	Platinum	Premier
Toyota Touch® 2 multimedia system	•	•	•	•	•	•
Bluetooth® hands-free system	•	•	•	•	•	•

MULTIMEDIA	Aura	Luna	Luna Sport Monotone	Luna Sport Bi-tone	Platinum	Premier
2 speakers	•	_	-	_	_	_
4 speakers	_	•	_	_	_	_
6 speakers	_	_	•	•	•	•
7" Touch multimedia display	•	•	_	_	_	_
8" Touch multimedia display	_	_	•	•	•	•
USB connector	•	•	•	•	•	•
Smartphone Integration including Apple CarPlay™/Android Auto™	•	•	•	•	•	•

SAFETY	Aura	Luna	Luna Sport Monotone	Luna Sport Bi-tone	Platinum	Premier
ISOFIX seat fixing	•	•	•	•	•	•
Rear seat belt reminder	•	•	•	•	•	•
Front passenger airbag on/off-switch	•	•	•	•	•	•
Front seat belt reminder	•	•	•	•	•	•
Driver & front passenger Whiplash Injury Lessening (WIL) seats	•	•	•	•	•	•
Rear headrests (3)	•	•	•	•	•	•
Adjustable rear headrests	•	•	•	•	•	•
Driver & passenger central airbag	•	•	•	•	•	•
Driver & passenger front airbag	•	•	•	•	•	•
Driver & passenger side airbag	•	•	•	•	•	•
Rear passenger side airbag	•	•	•	•	•	•
Rear-view camera	_	•	•	•	•	•

^{• =} Standard

^{– =} Not Available

^{*} Petrol only.

[§] Hybrid only.

SAFETY	Aura	Luna	Luna Sport Monotone	Luna Sport Bi-tone	Platinum	Premier
Pre-Collision System with Pedestrian and Cyclist Detection	•	•	•	•	•	•
Road Sign Assist	•	•	•	•	•	•
Automatic High Beam	•	•	•	•	•	•
Full-range Adaptive Cruise Control	_	•*	•*	•	•	•
High range Adaptive Cruise Control	•	•§	•§	-	_	_
Intelligent Adaptive Cruise Control	•	•	•	•	•	•
Turning signal integrated in door mirrors	•	•	•	•	•	•
Daytime running lights (bulb type)	•	•	•	•	_	_
Daytime running lights (LED type)	_	-	-	-	•	•
LED headlamps	_	-	-	-	•	•
Projector halogen headlamps	•	•	•	•	_	_
Adjustable Speed Limiter (ASL)	•	•	•	•	•	•
Anti-lock Braking System (ABS) with Electronic Brake force Distribution (EBD)	•	•	•	•	•	•
Emergency Brake-light Signal (EBS)	•	•	•	•	•	•
Rear combination lamps (bulb type)	•	•	-	_	_	_

SAFETY	Aura	Luna	Luna Sport Monotone	Luna Sport Bi-tone	Platinum	Premier
Rear combination lamps (LED type)	_	_	•	•	•	•
Hill-start Assist Control (HAC)	•	•	•	•	•	•
Tyre Pressure Warning System (TPWS)	•	•	•	•	•	•
Vehicle Stability Control (VSC)	•	•	•	•	•	•
Immobiliser	•	•	•	•	•	•
High-mounted stop lamp (LED type)	•	•	•	•	•	•
eCall emergency call system	•	•	•	•	•	•
Driver Attention Alert	•	•	•	•	•	•
Rear disc	_	•§	•*	•*	•	•
Turning signal (bulb type)	•	•	•	•	_	_
Turning signal (LED type)	_	_	_	_	•	•
Lane Trace Assist	•	•	•	•	•	•
Front fog lamps (halogen)	-	•	•	•	_	_
Front fog lamps (LED)	-	_	_	_	•	•
Emergency steering assist	•	•	•	•	•	•

^{● =} Standard

^{– =} Not Available

^{*} Hybrid only.

[§] Petrol only.

TOYOTA 2050 ENVIRONMENTAL CHALLENGE & ENVIRONMENTAL LIFECYCLE POLICY



At Toyota, we want to go beyond zero environmental impact and leave the world in a better place than we found it. To make that happen, we have set ourselves six challenges to complete by 2050. Each one presents its own difficulties, but we are committed to generating a positive and sustainable impact on society and the natural world as a whole.

For more information regarding Toyota Environmental Challenge please visit: www.toyota-europe.com/world-of-toyota/ feel/environmental-sustainability or contact your local Toyota dealer.



CHALLENGE 1

NEW VEHICLE ZERO CO₂ EMISSIONS

By 2050, we want to reduce the $\rm CO_2$ emissions from our vehicles by 90% compared to our 2010 levels. To achieve this, we will promote the development of new vehicles with low or zero carbon emissions, and do everything we can to increase the uptake of these vehicles.



CHALLENGE 2

LIFE CYCLE ZERO CO₂ EMISSIONS

We are working to create more environmentally friendly designs – and then analysing and refining them to ensure the lowest possible environmental impact throughout the vehicle's entire life cycle*.



CHALLENGE 4

MINIMISING AND OPTIMISING WATER USAGE

To minimise water usage, we have started to collect rainwater at our manufacturing plants. We have also developed purification methods so that the water we do use can either be used again or returned safely into the local supply.



CHALLENGE 5

ESTABLISHING A RECYCLING-BASED SOCIETY AND SYSTEMS

We've been working on the challenge of resource recycling for 40 years, with the result that 95% of every Toyota Yaris is now reusable and recoverable. In addition, we offer new and innovative ways of returning your vehicle when it eventually reaches 'the end of the road'.



Toyota's LCA methodology, which is applied to our passenger vehicles, was reviewed and approved by TÜV Rheinland and has been certified to comply with ISO14040/14044 standards.

YOUR COMPLETE PEACE OF MIND WITH TOYOTA



CHALLENGE 3

PLANT ZERO CO2 EMISSIONS

To reduce carbon emissions at our manufacturing plants, we are focusing on improving the technologies we use and switching to alternative power sources. We are committed to making our facilities more energy-efficient and adopting renewable energy sources such as solar and wind, as well as low-carbon power such as hydrogen energy.



CHALLENGE 6

ESTABLISHING A FUTURE SOCIETY IN HARMONY WITH NATURE

To preserve and enhance our co-existence with the natural world, we are organising reforestation and tree planting, green urban schemes and other environmental initiatives, both at our own sites and in the wider world. Our aim is to establish a society where people and nature coexist in harmony.



The Toyota Yaris is built to the highest quality standards at TMMF in France

HYBRID SERVICE PROGRAMME

Hybrid Battery Extra Care cover* on an annual/15,000 km basis (whichever comes sooner) up to the 10th year from vehicle registration date.

QUALITY SERVICE

Your Toyota will need a Health & Safety check at least once every 2 years/30,000 km (whichever comes sooner). An intermediate check is necessary every year or 15,000 km.

LOW MAINTENANCE COSTS

All Toyota vehicles are designed and engineered to minimise your maintenance costs

GENUINE PARTS

Providing the reassurance of Toyota quality, only genuine and approved components are used on your vehicle.

COMPREHENSIVE WARRANTY

Every new Toyota comes with a 3-year/100,000 km vehicle warranty and a 5-year/100,000 km warranty on hybrid components for Hybrid vehicles[§], which covers any defect caused by a manufacturing fault[§].

ADDED SECURITY

Toyota's comprehensive security system withstands the insurance industry's rigorous 5-minute attack test.

GENUINE ACCESSORIES

Toyota accessories are designed and manufactured with the same care, quality and attention to detail as Toyota vehicles. All accessories are covered by a 3-year warranty when purchased together with the vehicle[§].

TOYOTA EUROCARE

Enjoy peace of mind driving with complimentary Toyota Eurocare roadside assistance in 40 European countries for 3 years.

For more information on peace of mind visit: www.toyota.ie

* Check with your Toyota dealership for specific Toyota Hybrid Service Programme details. § Check with your Toyota dealership for specific warranty details. § Transport to the nearest authorised Toyota repairer will also be covered. In addition the 3-year/unlimited mileage paint warranty protects against defects and surface rust caused by a manufacturing fault. Every new Toyota is covered by a 12-year anti-corrosion (not valid for commercial vehicles) warranty against perforation of body panels caused by a manufacturing fault in materials or workmanship.

TOYOTA YARIS WHY STOP?

TOYOTA-EUROPE.COM

To the best of our knowledge, all information in this brochure is correct at time of going to print. Details of specifications and equipment provided in this brochure are subject to local conditions and requirements and may, therefore, vary from models available in your area. Please enquire with your local retailer for details on your local specifications and equipment. Vehicle body colours may differ slightly from the printed photographs in this brochure. Toyota Ireland reserves the right to alter any details of specifications and equipment without prior notice. ● 2021 by Toyota Ireland. No part of this publication may in any way be reproduced without the prior written approval of Toyota Ireland.

05/21/YARIS/IRE/1500